#### Cerebrospinal Fluid Biomarker Concordance with Amyloid PET in EMERGE and ENGAGE, Phase 3 Studies of Aducanumab in Patients with Early Alzheimer's Disease

Laura Nisenbaum,<sup>1</sup> Robert Martone,<sup>1</sup> Tianle Chen,<sup>1</sup> Raj Rajagovindan,<sup>1</sup> Gersham Dent,<sup>1</sup> John Beaver,<sup>1</sup> Ping He,<sup>1</sup> Katie Harrison,<sup>1</sup> Robert Dean,<sup>2,3</sup> Manu Vandijck,<sup>4</sup> Samantha Budd Haeberlein<sup>1</sup>

<sup>1</sup>Biogen, Cambridge, MA, USA
 <sup>2</sup>Robert A. Dean Consulting, LLC, Indianapolis, IN, USA
 <sup>3</sup>Department of Pathology and Laboratory Medicine, Indiana University School of Medicine, Indianapolis, IN, USA
 <sup>4</sup>Fujirebio Europe N.V., Ghent, Belgium

#### AD/PD 2021, Virtual Conference

March 9-14, 2021

#### **Disclosures**

- LN, RM, TC, RR, GD, JB, PH, KH, and SBH are employees of Biogen and may be stockholders
- MV is an employee of Fujirebio Europe N.V.
- RD holds Lilly stock and Acumen stock options as a result of former employment and consultation services, respectively; he has also consulted for ADDF, Alexion Pharmaceuticals, Avid Radiopharmaceuticals, B2S Life Sciences, Biogen, C2N, Denali, Diadem, Ramon Health, TauC3 Biologics, and Weston Foundation

#### **Statement on aducanumab**

- Aducanumab is an investigational drug whose efficacy and safety have not yet been established. It is not approved for use in any country.
- Biogen licensed the worldwide rights to aducanumab from Neurimmune Holding AG in 2007 and is responsible for its development and commercialization.
- As of October 22, 2017, Biogen and Eisai are collaborating on the development and commercialization of aducanumab globally.

#### **Forward-looking statements**

٠

- This presentation contains forward-looking statements, including statements made pursuant to the safe harbor provisions of the Private Securities Litigation Reform Act of 1995, relating to additional results from the Phase 3 clinical studies of aducanumab; the potential clinical effects of aducanumab; the potential benefits, safety, and efficacy of aducanumab; potential regulatory discussions, submissions, and approvals and the timing thereof; clinical development programs, clinical trials, data readouts, and presentations related to aducanumab; the enrollment of any future clinical studies of aducanumab; the treatment of Alzheimer's disease; the potential of Biogen's commercial business and pipeline programs, including aducanumab; the anticipated benefits and potential of Biogen's collaboration arrangements with Eisai Co, Ltd; and risks and uncertainties associated with drug development and commercialization. These forward-looking statements may be accompanied by such words as "aim," "anticipate," "believe," "could," "estimate," "expect," "forecast," "intend," "may," "plan," "potential," "possible," "will," "would," and other words and terms of similar meaning. Drug development and commercialization involve a high degree of risk, and only a small number of research and development programs result in commercialization of a product. Results in early-stage clinical trials may not be indicative of full results or results from later-stage or larger-scale clinical trials and do not ensure regulatory approval. You should not place undue reliance on these statements or the scientific data presented.
- These statements involve risks and uncertainties that could cause actual results to differ materially from those reflected in such statements, including actual timing and content of submissions to and decisions made by the regulatory authorities regarding aducanumab; regulatory submissions may take longer or be more difficult to complete than expected; regulatory authorities may require additional information or further studies, or may fail or refuse to approve or may delay approval of Biogen's drug candidates, including aducanumab; actual timing and enrollment of future studies of aducanumab; the occurrence of adverse safety events and/or unexpected concerns that may arise from additional data or analysis; risks of unexpected costs or delays; the risks of other unexpected hurdles; uncertainty of success in the development and potential commercialization of aducanumab; failure to protect and enforce Biogen's data, intellectual property, and other proprietary rights and uncertainties relating to intellectual property claims and challenges; risks relating to the potential launch of aducanumab, including preparedness of healthcare providers to treat patients, the ability to obtain and maintain adequate reimbursement for aducanumab, and other unexpected difficulties or hurdles; product liability claims; third-party collaboration risks; and the other risks and uncertainties that are described in the Risk Factors section of our most recent annual or quarterly report and in other reports we have filed with the U.S. Securities and Exchange Commission. These statements are based on our current beliefs and expectations and speak only as of the date of this presentation. We do not undertake any obligation to publicly update any forward-looking statements, whether as a result of new information, future developments, or otherwise.

### EMERGE and ENGAGE were randomized, double-blind, placebo-controlled Phase 3 studies of aducanumab

Population	<ul> <li>Early Alzheimer's disease (mild cognitive impairment [MCI] due to Alzheimer's disease [AD] + mild AD dementia)</li> <li>Confirmed amyloid pathology (assessed by positron-emission tomography [PET; florbetapir, flutemetamol, and florbetaben] visual read)</li> </ul>
Doses	<ul> <li>Two dosing regimens (low- and high-dose aducanumab) and placebo; randomized 1:1:1</li> </ul>
Primary and secondary endpoints	<ul> <li>Primary: Clinical Dementia Rating–Sum of Boxes (CDR-SB) at 18 months</li> <li>Secondary: Mini-Mental State Examination (MMSE), Alzheimer's Disease Assessment Scale–Cognitive Subscale 13-item (ADAS-Cog 13), and Alzheimer's Disease Cooperative Study–Activities of Daily Living Inventory mild cognitive impairment version (ADCS-ADL-MCI)</li> </ul>
Sub-studies	<ul> <li>Amyloid PET</li> <li>Tau PET</li> </ul>

Cerebrospinal fluid (CSF) disease-related biomarkers

In EMERGE, treatment with high-dose aducanumab resulted in statistically significant reduction in clinical decline compared with placebo on the pre-specified primary and secondary endpoints; this finding was supported by biomarker results

ENGAGE did not meet its primary endpoint; however, participants who received adequate exposure to high-dose aducanumab had outcomes similar to those observed in EMERGE

AD; Alzheimer's disease; PET, positron-emission tomography.

Combined FDA and applicant PCNS Drugs Advisory Committee document. US Food and Drug Administration website. Published November 6, 2020. Accessed January 26, 2021; Budd Haeberlein S, et al. (2021). Manuscript submitted for publication; ClinicalTrials.gov: https://clinicaltrials.gov/ct2/show/NCT02484547. Accessed November 2019; ClinicalTrials.gov: https://clinicaltrials.gov/ct2/show/NCT02484547. Accessed November 2019.

#### **Objectives**

- Assess the use of CSF biomarkers ( $A\beta_{42}$ ,  $A\beta_{40}$ , p-tau<sup>181</sup> and t-tau) as an alternative to PET imaging for amyloid confirmation by conducting a concordance analysis using data from the EMERGE (NCT02484547) and ENGAGE (NCT02477800) studies
- Provide alternatives to the existing diagnostic tools to enable efficient patient screening for both clinical trials and clinical practice

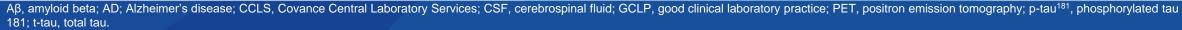
### **Concordance analysis: comparison of CSF biomarkers** with amyloid PET at screening



PET screening of Aβ (florbetapir, flutemetamol, and florbetaben)



CSF biomarkers  $(A\beta_{42}, A\beta_{40}, p-tau^{181})$  and t-tau)



1. Fujirebio. https://www.fujirebio.com/en-us/products-solutions/lumipulser-g1200. Accessed January 28, 2021.

## Baseline characteristics of cohort used for concordance analyses

	All patients (N=350)	Amyloid PET positive (N=308)	Amyloid PET negative (N=42)
Age, mean ± SD years	69.6 ± 7.19	69.6 ± 7.25	69.4 ± 6.87
Sex, n (%)			
Female	160 (45.7)	145 (47.1)	15 (35.7)
Male	190 (54.3)	163 (52.9)	27 (64.3)
Apolipoprotein E ε4, n (%)			
Carrier	221 (63.1)	212 (68.8)	9 (21.4)
Non-carrier	129 (36.9)	96 (31.2)	33 (78.6)
Clinical Stage, n (%)			
MCI due to AD	294 (84.0)	259 (84.1)	35 (83.3)
Mild AD	56 (16.0)	49 (15.9)	7 (16.7)

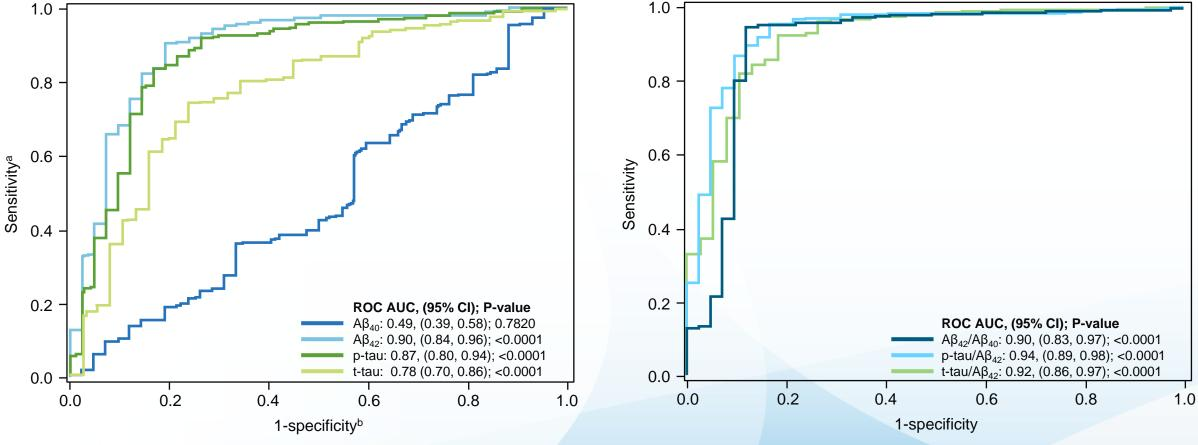
UNPUBLISHED DATA-DO NOT COPY OR DISTRIBUTE

AD, Alzheimer's disease; MCI, mild cognitive impairment; PET, positron emission tomography; SD, standard deviation.

### CSF biomarker ratios demonstrate robust concordance with amyloid PET results in EMERGE and ENGAGE

**Individual biomarkers** 

**Biomarker ratios** 



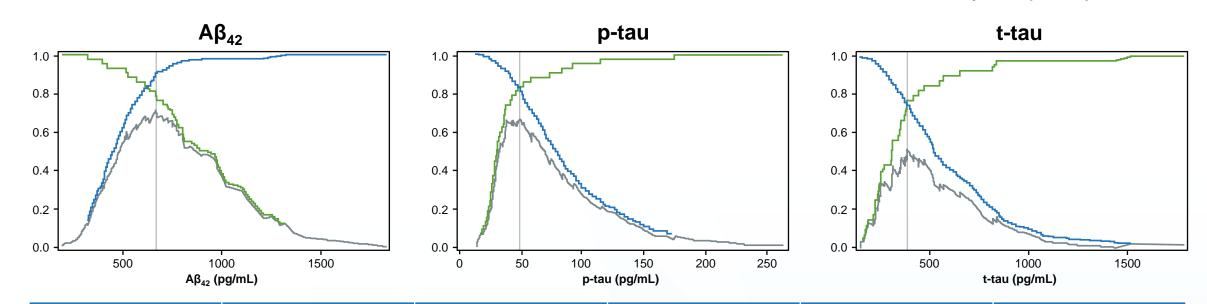
UNPUBLISHED DATA-DO NOT COPY OR DISTRIBUTE

<sup>a</sup> Sensitivity = positive percent agreement (PPA)

<sup>b</sup> Specificity = negative percent agreement (NPA)

AB, amyloid beta; AUC, area under the curve; CSF, cerebrospinal fluid; CI, confidence interval; PET, positron emission tomography; p-tau, phosphorylated tau 181; ROC, receiver operator characteristic; t-tau, total tau.

#### Sensitivity, specificity, and overall percent agreement (OPA) for CSF single biomarkers



Biomarker	Cutoff	Sensitivity <sup>a</sup>	Specificity <sup>b</sup>	ΟΡΑ	Max. Youden J Index <sup>c</sup>		
Αβ <sub>42</sub>	664 pg/mL	90.5%	81.0%	89.4%	71.5%		
p-tau	48.7 pg/mL	83.4%	83.3%	83.4%	66.8%		
t-tau	390 pg/mL	74.3%	76.3%	74.6%	50.6%		
LINDURUSHED DATA-DO NOT COPY OR DISTRIBUTE							

UNPUBLISHED DATA-DO NOT COPY OR DISTRIBUTE

<sup>a</sup> Sensitivity = positive percent agreement (PPA)

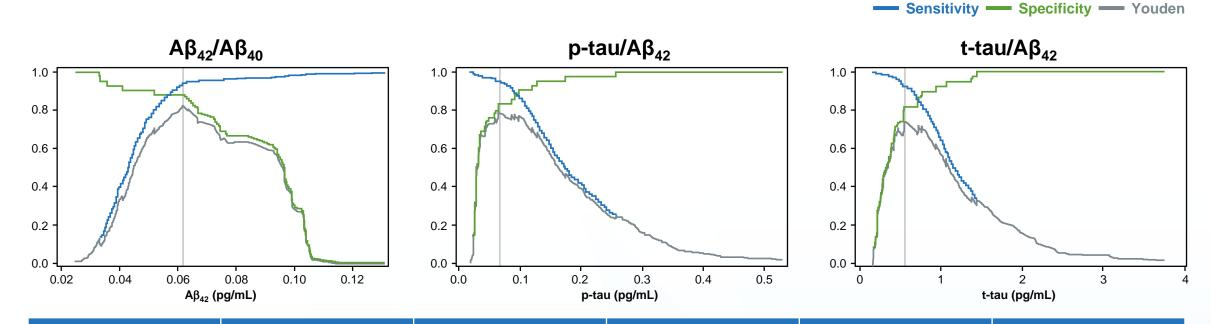
<sup>b</sup> Specificity = negative percent agreement (NPA)

• Youden J index = Sensitivity + Specificity - 1. Vertical reference indicates the biomarker value for which the maximum Youden J index is reached.

Aβ, amyloid beta; CSF, cerebrospinal fluid; OPA, overall percent agreement; p-tau, phosphorylated tau 181; t-tau, total tau.

Sensitivity — Specificity — Youden

#### Sensitivity, specificity, and overall percent agreement (OPA) for CSF biomarker ratios



Biomarker Ratios	Cutoff	Sensitivity <sup>a</sup>	Specificity <sup>b</sup>	ΟΡΑ	Max. Youden J Index <sup>c</sup>			
Αβ <sub>42</sub> /Αβ <sub>40</sub>	0.062	94.4 %	88.1 %	93.7 %	82.5 %			
p-tau/Aβ <sub>42</sub>	0.066	95.4 %	83.3 %	94.0 %	78.8 %			
t-tau/Aβ <sub>42</sub>	0.548	92.3 %	81.6 %	91.1 %	73.9 %			

#### UNPUBLISHED DATA-DO NOT COPY OR DISTRIBUTE

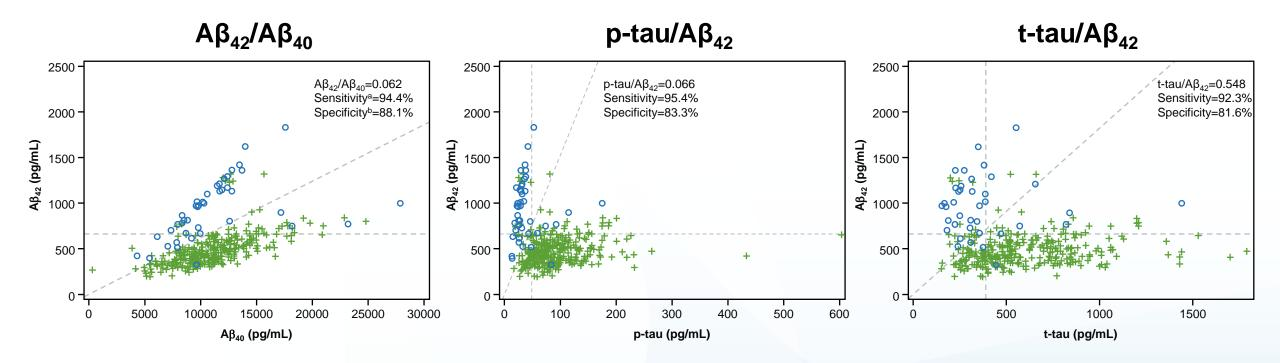
<sup>a</sup> Sensitivity = positive percent agreement (PPA)

<sup>b</sup> Specificity = negative percent agreement (NPA)

<sup>c</sup> Youden J index = Sensitivity + Specificity – 1. Vertical reference indicates the biomarker value for which the maximum Youden J index is reached.

Aβ, amyloid beta; CSF, cerebrospinal fluid; OPA, overall percent agreement; p-tau, phosphorylated tau 181; t-tau, total tau.

# **CSF/PET concordance analyses in EMERGE and ENGAGE**



Amyloid PET visual status at screening: O Negative + Positive

UNPUBLISHED DATA-DO NOT COPY OR DISTRIBUTE

<sup>a</sup> Sensitivity = positive percent agreement (PPA)

<sup>b</sup> Specificity = negative percent agreement (NPA)

Aβ, amyloid beta; CSF, cerebrospinal fluid; OPA, overall percent agreement; PET, positron emission tomography; p-tau, phosphorylated tau 181; t-tau, total tau.

### Optimal cutoff value of Aβ<sub>42</sub>/Aβ<sub>40</sub> ratio in EMERGE and ENGAGE is similar to other studies using the LUMIPULSE<sup>®</sup> platform<sup>1</sup>

CSF Biomarker	EMERGE and ENGAGE	Alcolea et al. <sup>2</sup>	Moon et al. <sup>3</sup>	
Αβ <sub>42</sub>	≤ 664 pg/mL	≤ 916 pg/mL	≤ 642 pg/mL	
p-tau	≥ 48.7 pg/mL	≥ 63 pg/mL	≥ 36.0 pg/mL	
t-tau	≥ 390 pg/mL	≥ 456 pg/mL	≥ 337 pg/mL	
Αβ <sub>42</sub> /Αβ <sub>40</sub>	≤ 0.062	≤ 0.062	≤ 0.060	
p-tau/Aβ <sub>42</sub>	≥ 0.066	≥ 0.068	≥ 0.051	
t-tau/Aβ <sub>42</sub>	≥ 0.548	≥ 0.62	≥ 0.315	

UNPUBLISHED DATA-DO NOT COPY OR DISTRIBUTE

Aβ, amyloid beta; CSF, cerebrospinal fluid; p-tau, phosphorylated tau 181; t-tau, total tau.

1. Fujirebio. https://www.fujirebio.com/en-us/products-solutions/lumipulser-g1200. Accessed January 28, 2021; 2. Alcolea D, et al. Ann Clin Transl Neurol. 2019;6:1815–1824; 3. Moon S, et al. Alzheimers Res Ther. 2021;13:22.

### Agreement between CSF biomarker ratios and amyloid PET in EMERGE and ENGAGE is similar to other studies using the LUMIPULSE<sup>®</sup> platform<sup>1</sup>

CSF Biomarker	EMERGE and ENGAGE		Alcolea et al. <sup>2</sup>			Moon et al. <sup>3</sup>			
	<b>Sensitivity</b> <sup>a</sup>	<b>Specificity</b> <sup>b</sup>	OPA	Sensitivity	Specificity	OPA	Sensitivity	Specificity	OPA
Αβ <sub>42</sub>	91%	81%	89%	95%	51%	79%	80%	88%	
p-tau	83%	83%	83%	80%	83%	81%	80%	79%	
t-tau	74%	76%	75%	75%	83%	78%	59%	89%	
<b>Αβ</b> <sub>42</sub> / <b>Αβ</b> <sub>40</sub>	94%	88%	94%	88%	77%	84%	85%	92%	
p-tau/A $\beta_{42}$	95%	83%	94%	93%	80%	88%	85%	93%	
t-tau/Aβ <sub>42</sub>	92%	82%	91%	81%	83%	82%	85%	88%	

UNPUBLISHED DATA-DO NOT COPY OR DISTRIBUTE

<sup>a</sup> Sensitivity = positive percent agreement (PPA)

<sup>b</sup> Specificity = negative percent agreement (NPA)

Aβ, amyloid beta; CSF, cerebrospinal fluid; OPA, overall percent agreement; PET, positron emission tomography; p-tau, phosphorylated tau 181; t-tau, total tau.

1. Fujirebio. https://www.fujirebio.com/en-us/products-solutions/lumipulser-g1200. Accessed January 28, 2021; 2. Alcolea D, et al. Ann Clin Transl Neurol. 2019;6:1815–1824; 3. Moon S, et al. Alzheimers Res Ther. 2021;13:22.

#### **Summary**

- In patients from the EMERGE and ENGAGE Phase 3 trials of aducanumab, robust concordance between CSF biomarkers of amyloid confirmation and amyloid PET results at screening was demonstrated
- CSF biomarker ratios had higher concordance with amyloid PET than single CSF biomarkers
- For the CSF Aβ<sub>42</sub>/Aβ<sub>40</sub> ratio, the observed sensitivity of 94%, specificity of 88%, and OPA of 94% in EMERGE and ENGAGE were comparable to approved PET tracers (sensitivity, 88%-98%; specificity, 80%-95%)<sup>1-3</sup>
- Optimal cutoff values of CSF biomarkers from assessing the screening samples in EMERGE and ENGAGE were similar to other studies using the LUMIPULSE<sup>®</sup> platform<sup>4</sup>

Aβ, amyloid beta; CSF, cerebrospinal fluid; OPA, overall percent agreement; PET, positron emission tomography

1. Avid Radiopharmaceuticals. Amyvid (Florbetapir F 18 Injection). U.S. Food and Drug Administration website. https://www.accessdata.fda.gov/drugsatfda\_docs/nda/2012/202008Orig1s000LBL.pdf. Accessed January 28, 2021; 2. GE Healthcare, Inc. Vizamyl (Flutemetamol F 18). U.S. Food and Drug Administration website. https://www.accessdata.fda.gov/drugsatfda\_docs/nda/2013/203137Orig1s000Lbl.pdf. Accessed January 28, 2021; 3. Piramal Imaging SA. Neuraceq (florbetaben F18) Injection. U.S. Food and Drug Administration website. https://www.accessdata.fda.gov/drugsatfda\_docs/nda/2014/204677Orig1s000Lbl.pdf. Accessed January 28, 2021; 4. Fujirebio.com/en-us/products-solutions/lumipulser-g1200. Accessed January 28, 2021.

#### **Acknowledgments**

### We thank all patients and caregivers who participated in the EMERGE and ENGAGE studies